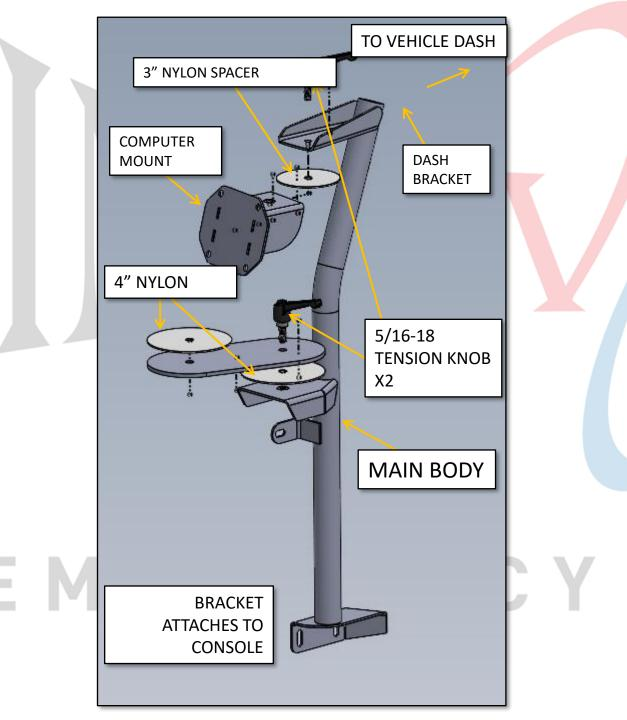


EMERGENCY EQUIPMENT

INV-ACC-SVL-TAH21

INSTALLATION INSTRUCTIONS

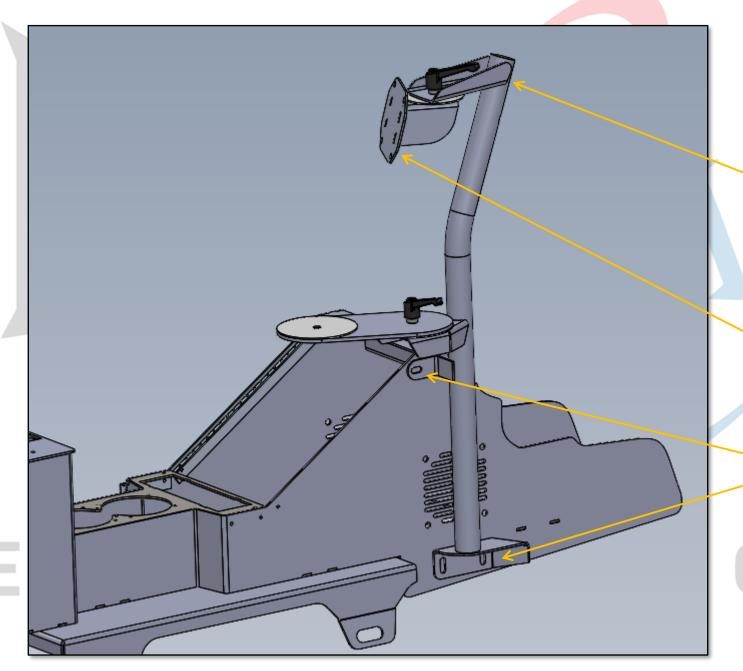


ASSEMBLY OF SWIVEL SCREEN

NYLON WASHERS INCLUDED TO PREVENT BINDING OF POWDERCOATED PARTS

HARDWARE BAG TO INCLUDE:

1X MAIN BODY 1X DASH BRACKET 1X TABLET MOUNT 1X PIVOT ARM 2X 5/16-18 TENSION KNOBS 5X ¼-20 BHCS 6X 1/4" WASHERS 1X ¼-20 KEP NUTS 2X 4" NYLON SPACERS 1X 3" NYLON SPACER





DASH BRACKET TO ATTACH UNDERNEATH CONSOLE TRIM. SURROUND MAY NEED TO BE TRIMMED FOR BRACKET.

TABLET DOCK TO MOUNT TO UNIVERSAL COMPUTER MOUNT. USES STANDARD DOCK MOUNTING PATTERN.

BRACKETS TO ATTACH TO CENTER CONSOLE USING 3X ¼-20 BHCS W/WASHERS.

QUIPMENT







1616 MARLBOROUGH AVE. RIVERSIDE, CA 92507

FOR TECHNICAL ASSISTANCE WITH INSTALLATION OR OTHER QUESTIONS, PLEASE CALL (951) 222-2270

OR EMAIL <u>SUPPORT@IDSMP.COM</u>

Thank you for your business!