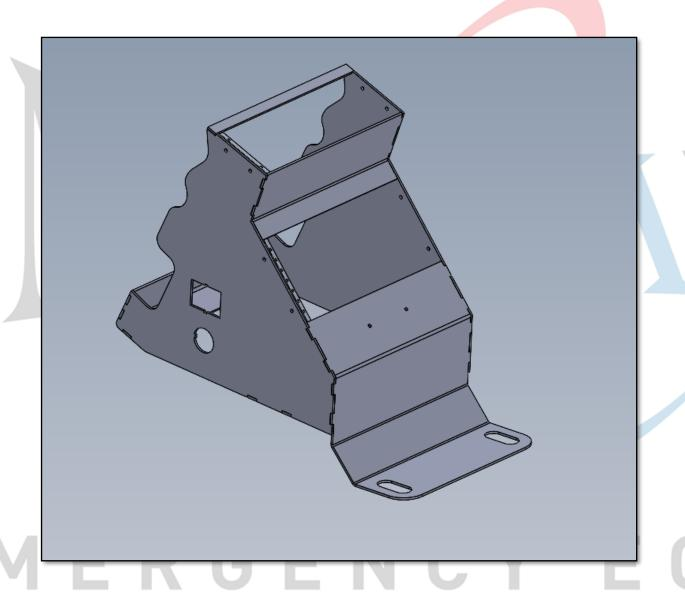


#### EMERGENCY EQUIPMENT

### INV-CON-21FSERIES-SD

**INSTALLATION INSTRUCTIONS** 

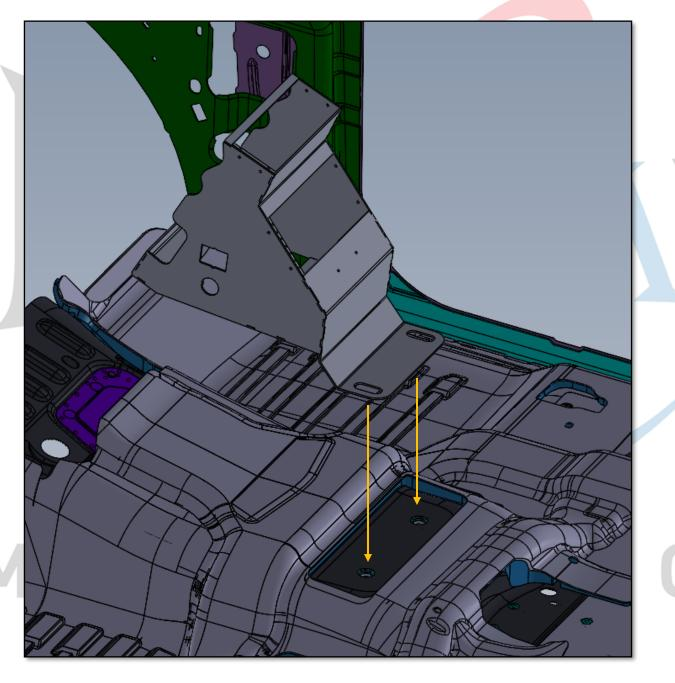


**INSTALLATION OF F-SERIES CONSOLE** 

INCLUDED IN INSTALL PACKAGE:

**F-SERIES CONSOLE** 

TOTEQUIPMENT

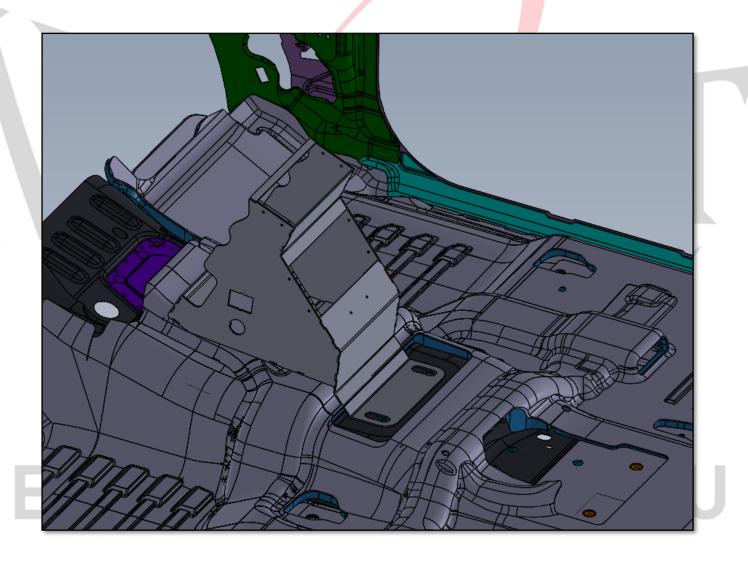


REMOVE FACTORY CONSOLE IF NEEDED,
SET ASIDE FACTORY HARDWARE

ALIGN HOLES IN CONSOLE WITH HOLES IN FLOOR AS SHOWN

USE FACTORY HARDWARE TO SECURE CONSOLE

## QUIPMENT



ADD REQUIRED FACEPLATES
AND ACCESSORIES,
REPLACE FACTORY
CONSOLE IF NEEDED
TO COMPLETE INSTALL

# JIPMENT



#### 1616 MARLBOROUGH AVE. RIVERSIDE, CA 92507

FOR TECHNICAL ASSISTANCE WITH INSTALLATION OR OTHER QUESTIONS, PLEASE CALL (951) 222-2270

OR EMAIL SUPPORT@IDSMP.COM

Thank you for your business!